ournal of Statistical Mechanics: Theory and Experiment

# Dyck paths, Motzkin paths and traffic jams

# R A Blythe<sup>1</sup>, W Janke<sup>2</sup>, D A Johnston<sup>3,5</sup> and R Kenna<sup>4</sup>

<sup>1</sup> Department of Physics and Astronomy, University of Manchester, Manchester M13 9PL, UK

 $^2$ Institut für Theoretische Physik, Universität Leipzig, Augustus<br/>platz10/11,04109 Leipzig, Germany

<sup>3</sup> School of Mathematical and Computer Sciences, Heriot-Watt University, Riccarton, Edinburgh EH14 4AS, UK

<sup>4</sup> School of Mathematical and Information Sciences, Coventry University, Coventry CV1 5FB, UK

E-mail: richardb@a35.ph.man.ac.uk, Wolfhard.Janke@itp.uni-leipzig.de, des@ma.hw.ac.uk and r.kenna@coventry.ac.uk

Received 25 May 2004 Accepted 11 October 2004 Published 21 October 2004 Online at stacks.iop.org/JSTAT/2004/P10007 doi:10.1088/1742-5468/2004/10/P10007

**Abstract.** It has recently been observed that the normalization of a onedimensional out-of-equilibrium model, the asymmetric exclusion process (ASEP) with random sequential dynamics, is exactly equivalent to the partition function of a two-dimensional lattice path model of one-transit walks, or equivalently Dyck paths. This explains the applicability of the Lee–Yang theory of partition function zeros to the ASEP normalization.

In this paper we consider the exact solution of the *parallel*-update ASEP, a special case of the Nagel–Schreckenberg model for traffic flow, in which the ASEP phase transitions can be interpreted as jamming transitions, and find that Lee–Yang theory still applies. We show that the parallel-update ASEP normalization can be expressed as one of several equivalent two-dimensional lattice path problems involving weighted Dyck or Motzkin paths. We introduce the notion of thermodynamic equivalence for such paths and show that the robustness of the general form of the ASEP phase diagram under various update dynamics is a consequence of this thermodynamic equivalence.

**Keywords:** driven diffusive systems (theory)

 $<sup>^{5}</sup>$  Author to whom any correspondence should be addressed.

# Contents

1.	Introduction	2
<b>2.</b>	The parallel-update ASEP	4
3.	Lee–Yang zeros	6
4.	Thermodynamically equivalent equilibrium models         4.1. Walks on the triangular lattice         4.2. Weighted-peak walks on the rotated square lattice         4.3. Other update dynamics	<b>10</b> 12 15 16
5.	Thermodynamics of one-transit walks	17
6.	Conclusions	20
	Acknowledgments	21
	References	21

# 1. Introduction

It is a fact of equilibrium statistical-mechanical life that if one wishes to establish the thermodynamics of a model system it is necessary to calculate its partition function. When dealing with *non-equilibrium* stationary states (for example those that carry a current) it is not obvious that the object analogous to the equilibrium partition function, namely an appropriately defined normalization of the stationary distribution, encodes the thermodynamics in a similar way.

By now the Lee-Yang zeros of such a normalization for a number of non-equilibrium steady states have been studied in the complex plane of the microscopically irreversible transition rates that define a particular model. In particular, various one-dimensional driven diffusive systems [1, 2], reaction-diffusion processes [3]–[5] and an urn model for the separation of sand [6] have been investigated and, in each case, the zeros approach the real axis at the appropriate transition points (aspects of this work have been reviewed in [7]). Furthermore, the locus (i.e., impact angle) and density of the zeros near the transition point correspond to the order of the phase transition (defined in physical terms according to whether there is, e.g., phase coexistence or a diverging correlation length) in exactly the same way as for the equilibrium systems long ago considered by Lee and Yang [8, 9].

A striking feature of these various analyses is that the role of the *equilibrium* fugacities in the Lee–Yang approach is taken up by the *non-equilibrium* transition rates present in the model. The aim of this work is to explore this connection more deeply, the main result being that one can find equilibrium models with the same phase behaviour as the original non-equilibrium model, but within which the transition rates are transparently fugacities.

At a rather abstract level, this phenomenon can be understood in terms of a graphtheoretic description of the microscopic process [10, 11]. In this picture, one considers a graph in which each vertex corresponds to a microscopic configuration and directed edges to the transitions permitted in an elementary time step. A representation of the steady-state normalization can then be shown to coincide with the generating function of spanning in-trees on this graph [12]. Explicitly, if the microscopic transition rates (or, in a discrete-time process, transition probabilities) are drawn from the set  $\{w_1, w_2, \ldots, w_N\}$ , the normalization Z can be expressed as

$$Z = \sum_{m_1,\dots,m_N} n(m_1,\dots,m_N) w_1^{m_1} w_2^{m_2} \cdots w_N^{m_N},$$
(1)

in which  $n(m_1, \ldots, m_N)$  counts the number of spanning in-trees on the graph of configurations with  $m_i$  edges corresponding to a transition that occurs with rate  $w_i$ . Thus the rates  $w_i$  act as fugacities that control the degree to which various classes of spanning in-trees contribute to the overall normalization. One can see that there is the possibility for different classes of trees to dominate the normalization as the fugacities that weight the trees are varied. One may conjecture that such changes correspond to thermodynamic phase transitions in the microscopic model.

The representation of the normalization (1) is appealing in that it is uniquely defined for any stochastic process with a single steady state and polynomial in the variables  $w_i$ . In principle, this form can be obtained by summing the principal minors derived from the matrix of transition rates, wherein each summand corresponds to the steady-state weight of a particular configuration [10, 13]. In practice, however, evaluation of the determinants involved is intractable, and in the cases where non-equilibrium steady-state distributions have been obtained via specialized methods, one typically finds polynomials that are lower in degree than (1). We believe that in these cases, the two distributions are related by a factor common to all the configurational weights which does not develop any nonanalyticities in the thermodynamic limit. In this instance, a Lee-Yang analysis gives the same results independently of the form of the normalization studied and therefore we do not worry unduly that the normalization is generally not uniquely defined.

A greater difficulty with expressions of the form (1) is that the relationship between fugacities and physical observables is unclear. Recently, however, Brak *et al* [11] elucidated the connection for the asymmetric simple exclusion process (ASEP) with open boundaries, a model that was solved exactly and independently in [14] and [15]. There, the (reduced) normalization of the ASEP was related to the partition function of an equilibrium surface model in which the two transition rates associated with the boundaries turn out to be fugacities conjugate to the densities of surface contacts with the horizontal axis from above and below. Thus for this model, there is an interpretation of the normalization from which the thermodynamics can be extracted using standard equilibrium statistical mechanical techniques.

This result raises the question of whether the relationship between non-equilibrium transition rates and equilibrium fugacities extends to other non-equilibrium steady states. In this work we investigate this question by revisiting another exactly solved variant of the ASEP, namely that with *parallel* lattice updates [16]–[18]. Whereas the case with a random sequential updating scheme, referred to above, was introduced to model the kinetics of biopolymerization [19], the parallel version arises as a special case of the Nagel–Schreckenberg model of traffic flow [20]. From this point of view, the phase transitions in the model's steady state can be related to traffic jamming.

We begin by recalling the definition of the parallel-update ASEP along with some key results. In addition to the two boundary parameters of the random sequential variant,



**Figure 1.** The dynamics of the ASEP. The arrow labels indicate the probabilities with which the corresponding transitions occur; site labels are also indicated. Note that the moves are conducted in parallel.

there is a further quantity, p, which relates to the degree of parallelism in the dynamics. This gives rise to a normalization with a considerably more complicated structure than that for the random sequential ASEP. It is therefore appropriate to check that the Lee-Yang zeros of this normalization correctly reproduce the known phase behaviour for the model in the complex plane of the defining transition probabilities. This being the case, we move on to establish partition functions for equilibrium surfaces or, equivalently, random walks on two different lattices that have the same thermodynamic phase behaviour as the parallel-update ASEP (and thence jamming in its guise as a traffic model). In each case the extra parameter, p, generalizes the surfaces or walks obtained for the random sequential ASEP in a physically meaningful way. In one case, p is a fugacity related to the density of horizontal segments of walks on a triangular lattice and in the other it is related to the density of peaks on the surface. In order to obtain these results we find that it is of great benefit to consider a *qrand-canonical* ensemble in which the system size is a quantity exhibiting equilibrium fluctuations about its mean. By considering the general equilibrium thermodynamic properties of the surfaces, we are able to gain a further insight into the robustness of the phase diagram for the ASEP under different microscopic updating schemes.

# 2. The parallel-update ASEP

The microscopic dynamics of the asymmetric simple exclusion process with parallel dynamics is as shown schematically in figure 1 and defined as follows. Particles are introduced with probability  $\alpha$  in each time step at the start of a one-dimensional lattice with L sites (if the first site is empty) and leave with probability  $\beta$  at the other end. They can hop with probability p one unit to the right if that space is empty (or remain still with probability 1-p); otherwise if the space to the right is blocked they remain stationary. The update is applied to all particles simultaneously in contrast to the random sequential update scheme. Nevertheless, the latter is recovered in the limit  $p \propto dt \rightarrow 0$  (where dt is the size of each time step) if  $\alpha$  and  $\beta$  are rescaled to remain proportional to p.

Quantities such as the current and density correlation functions for the ASEP with fully parallel dynamics (p = 1) were first worked out by Tilstra and Ernst [16]. Although a cluster approximation was used, the results obtained were believed to be correct in the thermodynamic limit  $(L \to \infty)$ . This claim was subsequently confirmed in the independent works of [17] and [18] which employed two different matrix product ansätze [14, 21] to yield exact results for general p. Furthermore, these calculations provide the representations of the normalization required for the present work.

These arise from finding the steady-state weights  $f(\mathcal{C})$  for each configuration  $\mathcal{C}$  that satisfy the stationarity condition

$$\sum_{\mathcal{C}' \neq \mathcal{C}} [f(\mathcal{C}')W(\mathcal{C}' \to \mathcal{C}) - f(\mathcal{C})W(\mathcal{C} \to \mathcal{C}')] = 0$$
<sup>(2)</sup>

in which  $W(\mathcal{C} \to \mathcal{C}')$  is the probability of making the transition from configuration  $\mathcal{C}$  to  $\mathcal{C}'$  in a single time step. A normalization is then obtained through

$$Z = \sum_{\mathcal{C}} f(\mathcal{C}).$$
(3)

As remarked in the introduction, the weights are defined only up to an overall scale. In the calculations of [17], a reduced form of the full expression (1) was given in terms of the quantities

$$a_{n,r} = \sum_{t=0}^{n-r} \left[ \binom{n}{r+t} \binom{n-r-1}{t} - \binom{n+1}{r+t+1} \binom{n-r-2}{t-1} \right] (1-p)^t \tag{4}$$

along with the conventions  $\begin{pmatrix} X \\ 0 \end{pmatrix} = 1$  and  $\begin{pmatrix} X \\ -1 \end{pmatrix} = 0$  for any integer X. With these definitions the normalization  $Z_L$  is

$$Z_L = Z'_L + p Z'_{L-1}, (5)$$

where

$$Z'_{L} = \sum_{r=0}^{L} a_{L,r} \frac{(p(1-\beta)/\beta)^{r+1} - (p(1-\alpha)/\alpha)^{r+1}}{(p(1-\beta)/\beta) - (p(1-\alpha)/\alpha)}.$$
(6)

This should be contrasted with the simpler expression for the ASEP with random sequential updates

$$\tilde{Z}_L = \sum_{r=1}^{L} \frac{r(2L-1-r)!}{L!(L-r)!} \frac{(1/\beta)^{r+1} - (1/\alpha)^{r+1}}{(1/\beta) - (1/\alpha)},\tag{7}$$

in which  $\alpha$  and  $\beta$  are transition *rates* rather than probabilities.

It is also possible to define grand-canonical partition functions [17, 22, 23] by summing over system sizes with fugacity z in both cases, so that  $\mathcal{Z}_p(z) = \sum_L Z_L z^L$  in the parallel case and  $\tilde{\mathcal{Z}}(z) = \sum_L \tilde{Z}_L z^L$  in the sequential one. These definitions yield

$$\mathcal{Z}_p(z) = \frac{\alpha\beta(1+pz)[2(1-p)(\alpha\beta-p^2z) - \alpha\beta b^2(1-pz) - \alpha\beta b^2\sqrt{(1+pz)^2 - 4z}]}{2p^4(1-\beta)(1-\alpha)(z-z_{\rm hd})(z-z_{\rm ld})},\tag{8}$$

where

$$b^{2} = \frac{p}{\alpha\beta} [(1-p) - (1-\alpha)(1-\beta)], \qquad (9)$$

and

$$z_{\rm ld} = \frac{\alpha(p-\alpha)}{p^2(1-\alpha)},\tag{10}$$

$$z_{\rm hd} = \frac{\beta(p-\beta)}{p^2(1-\beta)},\tag{11}$$

J. Stat. Mech.: Theor. Exp. (2004) P10007 (stacks.iop.org/JSTAT/2004/P10007)

5

in the parallel case [17] and

$$\tilde{\mathcal{Z}}(z) = \frac{4\alpha\beta}{(1 - 2\alpha - \sqrt{1 - 4z})(1 - 2\beta - \sqrt{1 - 4z})},$$
(12)

in the sequential case [22]-[24].

The phase diagram can be extracted by considering the large L behaviour of  $Z_L$  and  $\tilde{Z}_L$ , either directly or from the asymptotics of the grand-canonical generating functions. In the parallel case using the latter approach [17] we can see that the leading singularities in (8) come from the poles at  $z_{\rm ld}$ ,  $z_{\rm hd}$  in the low- and high-density phases respectively, or from the square root singularity,

$$z_{\rm mc} = \frac{2 - p - 2\sqrt{1 - p}}{p^2},\tag{13}$$

in the maximal current phase.

The phase diagrams for the random sequential and parallel updates have similar topologies. That for the parallel case is shown in figure 2 where the main features to remark upon are the second-order transition lines at  $\alpha$  or  $\beta = 1 - \sqrt{1-p}$  and the first-order line, depicted in bold,  $\alpha = \beta < 1 - \sqrt{1-p}$ . In addition, the mean-field solution is exact along the dotted locus  $1 - p = (1 - \alpha)(1 - \beta)$ . The region in which both  $\alpha$  and  $\beta$  are greater than  $1 - \sqrt{1-p}$  is a maximal current phase, that with  $\alpha < 1 - \sqrt{1-p}$  and  $\beta > \alpha$  is a low-density phase and that with  $\beta < 1 - \sqrt{1-p}$  and  $\alpha > \beta$  is a high-density phase. There are additional transitions within these phases in which the bulk remains the same but the boundary profiles change and these occur at  $\alpha$  or  $\beta = 1 - \sqrt{1-p}$ . In a similar vein the phase diagram for the random sequential updates ASEP shows a maximal current phase for  $\alpha$  and  $\beta > 1/2$  separated from high- and low-density phases by second-order transition lines  $\alpha = 1/2, \beta > 1/2$  and  $\beta = 1/2, \alpha > 1/2$ . There, the high- and low-density phases are separated by a first-order line  $\alpha = \beta < 1/2$ .

# 3. Lee–Yang zeros

It has been observed that, for non-equilibrium systems, a possible equivalent of the reduced free energy might be given by

$$f = -\lim_{L \to \infty} \frac{1}{L} Z_L. \tag{14}$$

Since for parallel-update dynamics the singularities of (8) determine the asymptotic behaviour of the coefficients  $Z_L$ , we can see that these will simply be given by

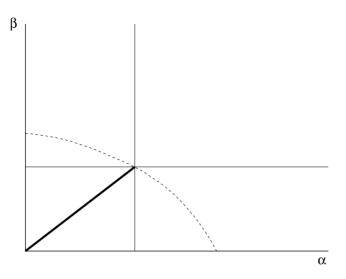
$$f = \begin{cases} \ln z_{\rm mc}, & \text{for } \alpha, \beta > 1 - \sqrt{1 - p}, \\ \ln z_{\rm ld}, & \text{for } \beta > \alpha, \alpha < 1 - \sqrt{1 - p}, \\ \ln z_{\rm hd}, & \text{for } \alpha > \beta, \beta < 1 - \sqrt{1 - p}. \end{cases}$$
(15)

For random sequential updates the singularities in (12) give

$$\widetilde{f} = \begin{cases}
\ln \frac{1}{4}, & \text{for } \alpha, \beta > 1/2, \\
\ln[\alpha(1-\alpha)], & \text{for } \beta > \alpha, \alpha < 1/2, \\
\ln[\beta(1-\beta)], & \text{for } \alpha > \beta, \beta < 1/2,
\end{cases}$$
(16)

where  $\tilde{f}$  is similarly defined as  $-\lim_{L\to\infty} \tilde{Z}_L/L$ .

J. Stat. Mech.: Theor. Exp. (2004) P10007 (stacks.iop.org/JSTAT/2004/P10007)



**Figure 2.** The phase diagram of the ASEP with parallel-update dynamics. The second-order lines are at  $\alpha, \beta = 1 - \sqrt{1-p}$  and the first-order line  $\alpha = \beta$  in bold runs from the origin to meet these. Also indicated as a dotted curve is the locus  $1 - p = (1 - \alpha)(1 - \beta)$  along which the mean-field solution is exact.

It has been suggested that for the random sequential update ASEP and other similar non-equilibrium models the Lee-Yang picture of equilibrium phase transitions [8, 9, 25] might still apply [1]. The starting point of Lee and Yang's work was the consideration of how the non-analyticity characteristic of a phase transition appears given that the partition function is a polynomial on finite lattices or graphs. The form of the reduced free energy makes it clear that any non-analyticities are associated with zeros of the partition function when the appropriate fugacities (e.g.,  $y = \exp(-2h)$  for a spin model in field) are extended into the complex plane. In general, for a lattice with L sites, the partition function can be written as a polynomial in the fugacity,

$$Z_L = \sum_r D_r y^r,\tag{17}$$

where the degree of the polynomial is proportional to L. As the polynomial may be completely expressed in terms of its zeros,  $y_r$ , so too may the (reduced) finite-size free energy:

$$f_L(h) \sim -\frac{1}{L} \ln \prod_r (y - y_r(h)).$$
 (18)

In the thermodynamic limit,  $L \to \infty$ , the zeros move in to pinch the real axis at the transition point (or points) and the entire phase structure of the model is determined by their limiting locus and density. From (18), one has

$$f(h) \sim -\int_C \mathrm{d}y \,\rho(y) \ln(y - y(C)),\tag{19}$$

where C represents some set of curves, or possibly regions, in the complex y-plane on which the zeros have support and  $\rho(y)$  is the density of the zeros there.

J. Stat. Mech.: Theor. Exp. (2004) P10007 (stacks.iop.org/JSTAT/2004/P10007)

The expressions for the reduced free energy for the ASEP allow a direct determination of the locus of partition function zeros. In general, the partition function zeros delineate the boundaries of different phases since they give the loci along which the free energy is singular, signalling a phase transition. In the Lee-Yang approach one considers an extension to complex parameters, so the free energy, f, becomes a complex quantity,  $f_l$ , which is the metastable free energy per unit volume in the various phases given by l = 1, 2..., with Re  $f_l = f$  characterizing the free energy when phase l is stable. The loci of zeros are then determined by demanding Re  $f_i = \text{Re } f_j$  for adjacent phases i, j. Since we have  $f = \ln z_{\text{mc,hd,ld}}$  for the various phases of the parallel-update ASEP, we can immediately see that the locus of zeros for the first-order transition will be determined by

$$|z_{\rm hd}| = |z_{\rm ld}|, \qquad \alpha, \beta < 1 - \sqrt{1 - p}.$$
 (20)

Substituting in for  $z_{hd}$ ,  $z_{ld}$  from (10) and (11), this gives

$$\left|\frac{\beta(p-\beta)}{p^2(1-\beta)}\right| = \left|\frac{\alpha(p-\alpha)}{p^2(1-\alpha)}\right|.$$
(21)

Similarly, the loci of zeros for the second-order transitions are determined by  $|z_{\rm hd}| = |z_{\rm mc}|$ and  $|z_{\rm ld}| = |z_{\rm mc}|$  or, from (10), (11) and (13),

$$\left|\frac{\beta(p-\beta)}{p^2(1-\beta)}\right| = \left|\frac{2-p-2\sqrt{1-p}}{p^2}\right|,$$

$$\left|\frac{\alpha(p-\alpha)}{p^2(1-\alpha)}\right| = \left|\frac{2-p-2\sqrt{1-p}}{p^2}\right|.$$
(22)

These formulae are analogous to those observed in the case of the first-order transition line in random sequential dynamics

$$|\alpha(1-\alpha)| = |\beta(1-\beta)|, \tag{23}$$

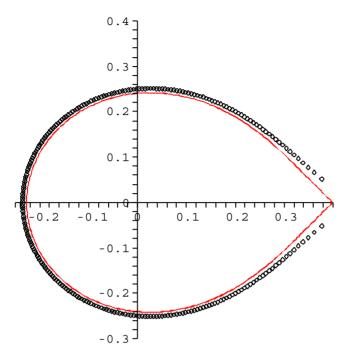
and for the second-order lines

$$|\gamma(1-\gamma)| = 1/4,$$
(24)

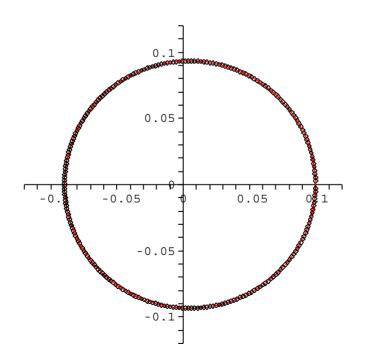
where  $\gamma = \alpha, \beta$  depending on the region of the phase diagram.

For definiteness we now consider the zeros of the normalization for parallel-update dynamics given in (7) with a convenient rational value of p = 16/25. This places the horizontal and vertical second-order transition lines of figure 2 at  $\alpha$  and  $\beta = 1 - \sqrt{1-p} = 2/5$ , respectively. If we consider the former, we can choose a fixed  $\beta$  value, say  $\beta = 3/5$ , which will take us across this line as  $\alpha$  is varied. Substituting p = 16/25,  $\beta = 3/5$  into the second of (22) gives the analytic locus of zeros in the complex  $\alpha$ -plane which is plotted in figure 3. We have also used (6) to calculate the zeros numerically for system sizes up to L = 250, and these are plotted in figure 3, showing quite good agreement with the limiting analytical results. Similarly we can take a different value of  $\beta$  which crosses the first-order line, say  $\beta = 1/10$ , and use (20) to determine the analytic locus, which is shown in figure 4 along with the numerically calculated zeros for a system of size L = 250.

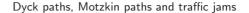
Referring to the discussion of the partition function zeros for the random sequential update ASEP in [2], we thus see that the Lee–Yang zeros technique still captures the

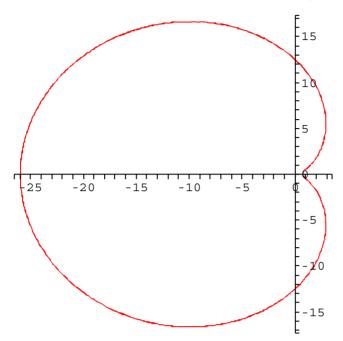


**Figure 3.** The locus of zeros in the complex  $\alpha$ -plane for the parallel-update ASEP with p = 16/25,  $\beta = 3/5$ , characteristic of a second-order transition. The diamonds show for comparison numerically determined zeros for a system of size L = 250.



**Figure 4.** The locus of zeros in the complex  $\alpha$ -plane for the parallel-update ASEP with p = 16/25,  $\beta = 1/10$  characteristic of a first-order transition. Again, numerically obtained zeros for a system of size L = 250 are superimposed.





**Figure 5.** The locus of zeros in the complex *p*-plane for the parallel-update ASEP with  $\beta = 2/5$ . The transition point is given by the cusp on the real axis at  $1 - (1 - \beta)^2 = 16/25 = 0.64$ .

nature of phase transitions with parallel updates. In figure 3 the zeros approach the phase transition point at  $\alpha = 2/5$  at an angle of  $\pi/4$  as might be expected for a second-order phase transition. In the first-order case in figure 4 the zeros approach the transition point at  $\alpha = \beta = 1/10$  at an angle  $\pi/2$ , which is characteristic of a first-order transition.

It is also possible to look at zeros of the normalization in the complex *p*-plane for given  $\alpha$  and  $\beta$ . In this case one would expect to see a transition at the larger of  $1 - (1 - \alpha)^2$  and  $1 - (1 - \beta)^2$ . The locus of zeros can be obtained by using, e.g.,  $|\beta(p - \beta)/(p^2(1 - \beta))| = |(2 - p - 2\sqrt{1 - p})/p^2|$  for fixed  $\beta$  and complex *p*. The resulting cardioid locus is shown in figure 5, with the transition appearing as the cusp on the real axis.

#### 4. Thermodynamically equivalent equilibrium models

The Lee–Yang analysis of the non-equilibrium normalization for the parallel-update ASEP in the preceding section suggests that the transition probabilities defining the model are related to equilibrium fugacities. To establish this connection concretely, we seek equilibrium models which are *thermodynamically equivalent* to the ASEP with parallel dynamics, which we define to occur when

- (i) the extensive part of the equilibrium free energy is identical to that of the logarithm of the non-equilibrium normalization specified by equations (4)-(6); and
- (ii) the parameters  $\alpha$ ,  $\beta$  and p are conjugate to physical densities in the equilibrium model.

A consequence of this definition is that (given the foregoing Lee–Yang analysis of the nonequilibrium normalization) such equilibrium models will have the same thermodynamic phase behaviour. An example of a thermodynamic equivalence was recently provided for the random sequential limit  $p \rightarrow 0$  by Brak *et al* [11, 27].

Our method of choice in establishing such equivalences in the more general case of parallel dynamics is to relate the grand-canonical normalization (8) to generating functions for lattice walks of various types. In an earlier work [22] we demonstrated that in the limit  $p \to 0$  this approach is technically simpler than transforming the transfer matrices that build up the lattice path partition functions to the matrix product expressions used to solve the ASEP, which was the method used in [11, 27].

To this end we first note that (8) can be expressed as

$$\mathcal{Z}_{p}(z) = \frac{\alpha\beta(1 - x_{-}(z)^{2}/p)}{(\alpha - x_{-}(z))(\beta - x_{-}(z))},$$
(25)

where

$$x_{-}(z) = \frac{p}{2} \Big( (1+pz) - \sqrt{(1+pz)^2 - 4z} \Big)$$
(26)

is one of the roots of the pole terms,

$$z = \frac{x(p-x)}{p^2(1-x)},$$
(27)

appearing in the grand-canonical partition function.

Let us begin by briefly recapitulating the limit  $p \to 0$  for which the equilibrium equivalence has been established [11, 22, 27], since the methods that we employ will be of utility in the general case. It is clear from (26) that the function  $\tilde{x}_{-} = x_{-}/p$  remains finite in the limit  $p \to 0$ . Therefore, to keep (25) finite we write

$$\mathcal{Z}_p(z) = \frac{[\alpha/p][\beta/p](1-p[x_-(z)/p]^2)}{([\alpha/p] - [x_-(z)/p])([\beta/p] - [x_-(z)/p])},$$
(28)

which indicates that the limit  $p \to 0$  must be taken with  $\alpha/p = \tilde{\alpha}, \beta/p = \tilde{\beta}$  as claimed in section 2. Now note, from (27), that the function  $\tilde{x}_{-}(z)$  satisfies

$$z = \tilde{x}_{-}(1 - \tilde{x}_{-}),$$
 (29)

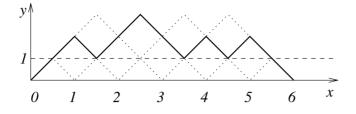
in the limit  $p \to 0$ . This expression implies that  $\tilde{x}_{-}$  is the generating function of the number of *excursions* on the 45° rotated square lattice, i.e., paths that touch the *x*-axis only at the start and end. The fugacity *z* is conjugate to the length of the path, measured in terms of the number of pairs of up- and down-steps—see figure 6.

The generating function for excursions,  $G_E(z)$ , can be derived by observing from figure 6 that each comprises an initial up-step and final down-step (which together contribute a fugacity z) between which any non-negative number of excursions away from the line y = 1 can occur. Therefore  $G_E(z)$  can be expanded as

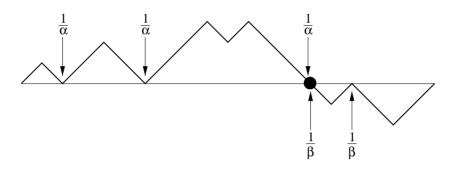
$$G_E(z) = z(1 + G_E(z) + [G_E(z)]^2 + [G_E(z)]^3 + \dots) = \frac{z}{1 - G_E(z)}.$$
 (30)

Comparison with (29) indicates that  $\tilde{x} = G_E(x)$  as claimed.

J. Stat. Mech.: Theor. Exp. (2004) P10007 (stacks.iop.org/JSTAT/2004/P10007)



**Figure 6.** An excursion on the rotated square lattice. Note that between the initial and final steps, the excursion comprises sub-excursions away from the line y = 1 and that the length of the path along the x-axis is equal to the number of up-down pairs.



**Figure 7.** A one-transit walk obtained by composing two Dyck paths, one above the axis and one below. Each contact with the *x*-axis from above, apart from the start, gives a factor  $1/\tilde{\alpha}$  and each contact from below, apart from the end, gives a factor of  $1/\tilde{\beta}$ .

To complete the path interpretation of (25) in the random sequential limit, we recast in terms of the rescaled quantities to obtain

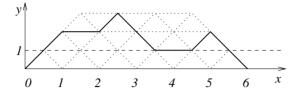
$$\tilde{\mathcal{Z}}(z) = \lim_{p \to 0} \tilde{\mathcal{Z}}_p(z) = \frac{1}{(1 - \tilde{x}_- / \tilde{\alpha})(1 - \tilde{x}_- / \tilde{\beta})},\tag{31}$$

in agreement with [22, 23]. Expansion of the denominator reveals that this expression describes an ensemble of paths with two sets of excursions, one with a fugacity  $1/\tilde{\alpha}$  per excursion (or, equivalently, return to the *x*-axis) and the other with fugacity  $1/\tilde{\beta}$ . For convenience we take the first set of excursions to go above the *x*-axis and the second below thus defining a *one-transit walk*, a realization of which is shown in figure 7. In the mathematical literature, walks that are constrained to lie on or above the *x*-axis are often called *Dyck paths* (see e.g. [28]). A one-transit walk is then a composition of two Dyck paths.

We now use similar methods to establish equilibrium statistical mechanical interpretations for the parallel-update ASEP with general p.

#### 4.1. Walks on the triangular lattice

Let us now consider excursions on a *triangular* lattice, often called *Motzkin* paths (such as that shown in figure 8) in which each horizontal step contributes a fugacity u and an



**Figure 8.** An excursion on the triangular lattice. In this case both horizontal segments and sub-excursions occur on the line y = 1. The total length of such a Motzkin path is the sum of the numbers of up-down pairs and horizontal segments.

up-down pair v. The generating function  $G_T(u, v)$  for these excursions can be derived as follows (but see also, e.g., [29]). As before, we note that each excursion comprises an extremal up-down pair (contributing a factor v) and in between there may be any combination of horizontal steps (each contributing a factor u) and excursions (contributing  $G_T(u, v)$ ), including the null path. That is,

$$G_T(u,v) = v(1 + [u + G_T(u,v)] + [u + G_T(u,v)]^2 + [u + G_T(u,v)]^3 + \dots)$$
  
=  $\frac{v}{1 - u - G_T(u,v)}$ . (32)

Solving this equation one finds

$$G_T(u,v) = \frac{1 - u - \sqrt{(1 - u)^2 - 4v}}{2},$$
(33)

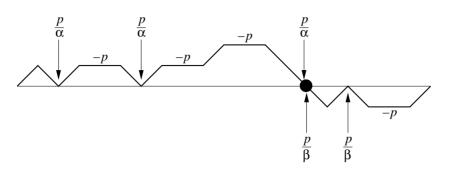
in which the negative root is taken to ensure that all coefficients appearing in the powerseries expansion in u and v are positive.

A direct comparison of (33) with (26) yields an interpretation of the normalization for the parallel-update ASEP in terms of triangular lattice walks with a fugacity  $\sqrt{z}$  for each up- or down-step and -pz for each horizontal step. This reads

$$\mathcal{Z}_p(z) = \frac{1 - pG_T(-pz, z)^2}{(1 - (p/\alpha)G_T(-pz, z))(1 - (p/\beta)G_T(-pz, z))}.$$
(34)

Note that the power of z in the generating function  $G_T(-pz, z)$  measures the horizontal length of the path as shown in figure 8 since each up-down pair and horizontal segment has the same length in the x-direction.

We remark that only the denominator is relevant in terms of the leading thermodynamic behaviour of the model. One way to see this is to note that the factors in the numerator do not alter the location or nature of the singularities in the complex plane. More precisely, if one calculates the canonical (fixed system size) free energy of the walk, it transpires that the numerator supplies only *sub-extensive* contributions (this point is demonstrated more explicitly in section 5 below). Hence we have established a thermodynamic equivalence, as defined at the start of this section, between the parallelupdate ASEP and the one-transit walk on the triangular lattice with fugacities  $p/\alpha$  and  $p/\beta$  associated with contacts from above and below, a fugacity z conjugate to the path length and a negative fugacity -p conjugate to the density of horizontal segments as illustrated in figure 9.



**Figure 9.** A one-transit walk on the triangular lattice with contact weights for the axis. The horizontal segments have a weight -pz whereas up–down pairs contribute a weight z, so the overall power of z (not shown) is the horizontal length of the path. Meanwhile, there are contact fugacities of  $p/\alpha$  from above and  $p/\beta$  from below.

The origin of the negative fugacity can be understood from the discussion of the introduction. Recall that one form of the normalization is the generating function of spanning in-trees on the graph of configurations with edges weighted according to the elementary transition probabilities, i.e. equation (1). Since this model has discrete-time dynamics, both the probabilities  $\alpha, \beta, p$  that particles move and the complementary probabilities  $1 - \alpha, 1 - \beta, 1 - p$  that particles remain stationary appear as weights. We therefore do not require an expansion of the normalization in powers of p to have positive coefficients; however, we should expect to find a series expansion in p and q = 1 - p with positive coefficients.

One can show that this is indeed the case for the function  $G_T(-pz, z)$  and thence the expansion of the denominator of (34). Expanding (33) and making the change of variable p = 1 - q one finds after some routine algebra that

$$G_T(-pz, z) = z \left( 1 + \sum_{n \ge 1} \sum_{m=1}^n \frac{1}{n} \binom{n}{m} \binom{n}{m-1} z^n q^m \right),$$
(35)

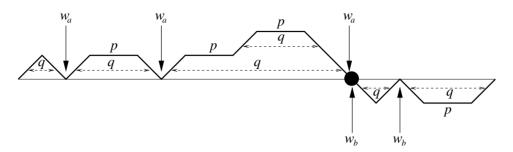
in which the coefficients of  $z^n q^m$  are clearly positive. The coefficients in (35) are the Narayana numbers [30],

$$N(n,m) = \frac{1}{n} \binom{n}{m} \binom{n}{m-1},\tag{36}$$

which appear in many combinatorial contexts. Of particular note here is the fact that they are known to count Dyck paths with 2n steps and m peaks, so this is strongly suggestive that the parallel-update ASEP also admits an interpretation involving standard Dyck paths with weighted peaks. We shall see that this is indeed the case in the next section.

It is also possible to find a triangular lattice path interpretation of the normalization (25) in which the quantities p and q appear more naturally as positive fugacities. To do this, one observes that, since p + q = 1, (26) can be rewritten as

$$x_{-}/p - pz = \frac{(1 - pz) - \sqrt{(1 - pz)^2 - 4qz}}{2}.$$
(37)



**Figure 10.** An alternative one-transit walk on the triangular lattice. The horizontal segments have a weight pz whereas up–down pairs contribute a weight qz. Again the overall (omitted) power of z is the horizontal length of the path. The contact fugacities from above and below are modified to  $w_a$  and  $w_b$ , respectively.

Now the right-hand side of this expression is equal to  $G_T(pz,qz)$ , i.e., the generating function of excursions on the triangular lattice with a fugacity q associated with each up-down pair and p with each horizontal step. Expressing (34) in terms of  $G_T(pz,qz)$ yields

$$\mathcal{Z}_p(z) = \frac{1 + (2p/q)G_T(pz,qz) - (p/q)G_T(pz,qz)^2}{(1 - w_a G_T(pz,qz))(1 - w_b G_T(pz,qz))},$$
(38)

with

$$w_a = \frac{p(1-\alpha)}{q\alpha} \,, \tag{39}$$

$$w_b = \frac{p(1-\beta)}{q\beta} \quad . \tag{40}$$

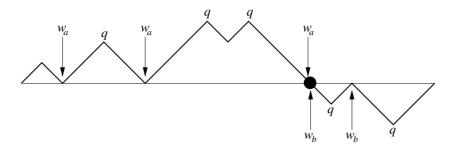
As before, the terms in the numerator of (38) are thermodynamically unimportant. Therefore the phase behaviour of the parallel-update ASEP corresponds to that of a one-transit walk on the triangular lattice with contact fugacities  $w_a$  and  $w_b$  from above and below respectively, as shown in figure 10.

In both of the triangular lattice pictures one can understand the limit  $p \rightarrow 0$  intuitively. In this limit, paths with horizontal segments are excluded from the partition function and one recovers the one-transit walks on the rotated square lattice as discussed above.

#### 4.2. Weighted-peak walks on the rotated square lattice

Another natural extension of the one-transit walk on the rotated square lattice that arises in the case of parallel-update dynamics has a fugacity q = 1 - p conjugate to the number of *peaks* along the walk. By 'peak' we mean here a maximum above the x-axis, or a minimum below.

We begin, as before, by constructing the generating function  $G_P(z,q)$  of excursions on the rotated square lattice with the addition of the fugacity, q, associated with each peak (a similar derivation is given in [31]). In this instance one has between the initial up-step and final down-step (which contributes a factor z) either the null path (creating a



**Figure 11.** A weighted-peak one-transit walk on the rotated square lattice. Here there is an additional weight q associated with each maximum above the x-axis and minimum below. The contact fugacities from above and below are the same as in figure 10.

peak with fugacity q) or any positive number of excursions in which the number of peaks is the sum of those from each excursion. Thus we obtain the expansion

$$G_P(z,q) = z(q + G_P(z,q) + [G_P(z,q)]^2 + [G_P(z,q)]^3 + \cdots)$$
  
=  $z\left(q + \frac{G_P(z,q)}{1 - G_P(z,q)}\right).$  (41)

Solving this equation and discarding the unphysical root, we find

$$G_P(z,q) = \frac{(1-pz) - \sqrt{(1-pz)^2 - 4qz}}{2} , \qquad (42)$$

which is none other than the right-hand side of (37). Hence we have immediately a representation of the parallel-update ASEP normalization

$$\mathcal{Z}_p(z) = \frac{1 + (2p/q)G_P(z,q) - (p/q)G_P(z,q)^2}{(1 - w_a G_P(z,q))(1 - w_b G_P(z,q))},\tag{43}$$

whose denominator describes a one-transit walk on the rotated square lattice with each peak weighted by a fugacity q and contact fugacities  $w_a$  and  $w_b$  associated with contacts from above and below, as given in the previous section and as indicated in figure 11.

Again, the numerator of this expression is thermodynamically unimportant and we see that the limit  $p \rightarrow 0$  removes the weights associated with the peaks. This corresponds, as it should, to the one-transit walks described at the start of this section in the context of random sequential dynamics.

# 4.3. Other update dynamics

Other update dynamics for the ASEP have been extensively investigated, including sublattice parallel dynamics, and backward and forward ordered sequential dynamics [33, 34]. It was observed in [17, 18] that there was a close relation between sublattice parallel dynamics, backward and forward ordered sequential dynamics and the (totally) parallel dynamics we have discussed so far. For all these, the rules for making a hop are the same, but in the sublattice parallel case all site pairs i, i+1 with even i are updated on even time steps and all pairs with odd i on odd time steps, whereas in ordered sequential updates the sites are updated one at a time starting at the left-hand side and proceeding to the

right (forward ordered) or right to left (backward ordered). The canonical normalization for the sublattice parallel (sp), backward ordered sequential (bos) and forward ordered sequential (fos) dynamics is given by the  $Z_L$  of (5), which in turn gives the grand-canonical normalization  $\mathcal{Z}_{sp,bos,fos}$ :

$$\mathcal{Z}_{\rm sp,bos,fos}(z) = \frac{\alpha\beta \left[ 2(1-p)(\alpha\beta - p^2 z) - \alpha\beta b^2(1-pz) - \alpha\beta b^2\sqrt{(1+pz)^2 - 4z} \right]}{2p^4(1-\beta)(1-\alpha)(z-z_{\rm hd})(z-z_{\rm ld})}, \qquad (44)$$

for all three updates [17].

We can again rewrite (44) in a form which is recognizably that of a generating function for one-transit walks. Using  $x_{-}(z) = (p/2)(1 + pz - \sqrt{(1 + pz)^2 - 4z})$  we have

$$\mathcal{Z}_{\rm sp,bos,fos}(z) = \frac{\alpha\beta(1 - x_{-}(z))}{(\alpha - x_{-}(z))(\beta - x_{-}(z))},\tag{45}$$

which should be compared to the expression for parallel updates in (25). With (45) at hand any of the walk representations previously employed may be used to recast the grand-canonical normalization in the form of a one-transit walk generating function. For instance, using the triangular lattice generating function one can write

$$\mathcal{Z}_{\rm sp,bos,fos}(z) = \frac{(1 - pG_T(-pz, z))}{(1 - (p/\alpha)G_T(-pz, z))(1 - (p/\beta)G_T(-pz, z))}.$$
(46)

Since the singularities in (46) arise from the square root in  $G_T(-pz, z)$  and the poles in the denominator, which are identical to the parallel case, we find the same phase diagram.

# 5. Thermodynamics of one-transit walks

To finish we briefly investigate the thermodynamics of one-transit walks. It is, in fact, possible to derive qualitatively the phase diagram with only a little knowledge of the detailed structure of the walks. This provides a picture within which one can understand clearly the robustness of the phase diagram of the ASEP under a variety of updating schemes [32]–[34].

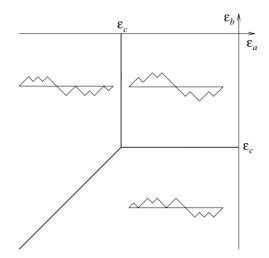
Consider a walk of length L that comprises  $n_a$  excursions above and  $n_b$  excursions below the x-axis. For added generality we associate with each walk a number, m, that counts some property that depends on the shape of the walk, but not on whether a particular excursion lies above or below the axis. The number of peaks is such a property. If there is an energy  $\epsilon_a$  ( $\epsilon_b$ ) associated with each of the  $n_a$  ( $n_b$ ) contacts from above (below) and an energy  $\epsilon'$  with the property counted by m, the dimensionless free energy of the walk is

$$F = n_a \epsilon_a + n_b \epsilon_b + m \epsilon' - S(L, n_a, n_b, m), \tag{47}$$

in which  $S(L, n_a, n_b, m)$  is the entropy (logarithm of the number of realizations) of paths with fixed  $n_a, n_b$  and m.

The consequence of m being independent of whether an excursion lies above or below the axis is that

$$S(L, n_a, n_b, m) = \ln \Omega(L, n_a + n_b, m), \tag{48}$$



**Figure 12.** The generic phase diagram of a one-transit walk. The density of contacts is non-zero on the side of the axis for which the contact energy  $\epsilon_{a,b}$  is lower. The (negative) critical energy  $\epsilon_c$  at which the entropy of the walk causes it to desorb from the axis depends on  $\epsilon'$  and how it is coupled to the shape of the path.

where  $\Omega(L, n, m)$  is the number of walks of length L comprising n excursions and fixed m. It then follows that if (47) can be minimized with respect to  $n_a$ ,  $n_b$  and m in such a way that  $n = n_a + n_b$  is non-zero, this minimum is achieved by all the excursions being on the side of the x-axis for which the contact energy is smaller. That is,

$$F = n\min\{\epsilon_a, \epsilon_b\} + m\epsilon' - \ln\Omega(L, n, m).$$
(49)

If  $\epsilon_a = \epsilon_b$ , the free energy is neutral to the flipping of an excursion, and so along this coexistence line, the crossing point will wander along the *x*-axis. This is suggestive of a first-order phase transition.

It is intuitively clear that the number of possible walks increases as the number of contacts decreases. This implies that once the smaller contact energy has increased above some critical value, the entropy gained from avoiding the axis (i.e. becoming desorbed) is not offset by any energy saving in contacting the axis. Furthermore, since the free energy depends only on the smaller of the contact energies, the critical value must be independent of the larger contact energy. The effect of  $\epsilon'$  will be to favour a particular shape of path, and thus we would expect this to affect the critical contact energy at which the path becomes desorbed. These considerations give rise to a phase diagram with the topology shown in figure 12 which is expected to be common to a large class of one-transit walks.

For concreteness, let us now consider the specific case of the peak-weighted walk illustrated in figure 11 which has m as the number of peaks,  $\epsilon_{a,b} = -\ln w_{a,b}$  and  $\epsilon' = -\ln q$ . The number of walks of length L comprising n excursions and m peaks is the coefficient of  $z^L q^m$  in  $[G_P(z,q)]^n$ . This quantity can be obtained readily by applying the Lagrange inversion formula to the functional relation (41) for  $G_P$  [31, 35]. This reveals that for these walks,  $\Omega(L, n, m)$  is the coefficient of  $u^{L-n}q^m$  in

$$\frac{n}{L}\left(q+\frac{u}{1-u}\right)^{L}$$

from which one quickly finds

$$\Omega(L,n,m) = \begin{cases} \frac{n}{L} \binom{L}{m} \binom{L-n-1}{m-n}, & 0 < n \le m < L, \\ 1, & n = m = L, \\ 0, & \text{otherwise.} \end{cases}$$
(50)

In the thermodynamic limit,  $L \to \infty$ , one finds the extensive part of the entropy to be

$$s(\rho, \sigma) = \lim_{L \to \infty} \frac{1}{L} \ln \Omega(L, \rho L, \sigma L) = - [\sigma \ln \sigma + 2(1 - \sigma) \ln(1 - \sigma) + (\sigma - \rho) \ln(\sigma - \rho) - (1 - \rho) \ln(1 - \rho)], \quad (51)$$

in which  $\rho = n/L$  and  $\sigma = m/L$  are the thermodynamic densities of contacts and peaks. Minimizing the free energy per unit length,

$$f = \rho \min\{\epsilon_a, \epsilon_b\} + \sigma \epsilon' - s(\rho, \sigma), \tag{52}$$

with respect to these densities one finds that their equilibrium values are

$$\rho^* = \frac{q(w-1)^2 - 1}{(w-1)(q[w-1]+1)},\tag{53}$$

$$\sigma^* = \frac{q(w-1)}{q(w-1)+1},\tag{54}$$

for those values of q and  $w = \max\{w_a, w_b\}$  where the physical requirement  $0 \le \rho^* \le \sigma^* \le 1$ holds. One can check that the inequality  $\rho^* \le \sigma^* \le 1$  is automatically true whenever  $\rho^* \ge 0$  is satisfied. The latter condition, however, is violated when  $w_c < 1 + q^{-1/2}$ . Then the free energy is minimized at some point on the boundary of the physical part of the  $(\rho, \sigma)$ -plane. It is easily verified that this point has  $\rho^* = 0$  (i.e. total desorption of the path) and a peak density

$$\sigma^* = \frac{q^{1/2}}{1+q^{1/2}}.$$
(55)

One then finds that in all phases the free energy takes the form

$$f = 2\ln(1 - \sigma^*) - \ln(1 - \rho^*).$$
(56)

Using these results together with the definitions (39) and (40), one recovers the expressions for the ASEP free energy given in section 3.

This provides explicit confirmation that the peak-weighted one-transit walk and the parallel-update ASEP are thermodynamically equivalent, despite the fact the grand-canonical partition function of the former does not agree exactly with that for the ASEP (43) which has additional factors in its numerator. The reason for the equivalence is that these factors describe a small, fixed number of additional excursions which contribute only to the sub-extensive part of the entropy, and hence become irrelevant in the thermodynamic limit.

J. Stat. Mech.: Theor. Exp. (2004) P10007 (stacks.iop.org/JSTAT/2004/P10007)

# 6. Conclusions

The Lee–Yang theory of partition function zeros has been shown to apply to the ASEP with parallel-update dynamics, correctly pinpointing the first- and second-order transition lines in the model in the complex plane of transition probabilities. This fact suggests that there is an interpretation of these transition rates as equilibrium fugacities. Indeed, we were able to make the correspondence concrete by mapping the normalization of the ASEP onto partition functions for equilibrium path problems. We found that for parallel updates there were several possible path transcriptions, including adsorbing paths of two types on a triangular lattice and a class of peak-weighted paths on the rotated square lattice. In all cases the appropriate scaling limit recovered the one-transit walk associated with the random sequential update ASEP.

The benefit of finding such mappings is twofold. First one sees quite clearly why a Lee–Yang analysis of a non-equilibrium normalization should be appropriate in the complex plane of transition rates or probabilities: under the mapping to an equilibrium model, one finds that they *are* fugacities. Secondly, standard techniques from equilibrium statistical mechanics can be used to learn about the thermodynamics of non-equilibrium models. For example, we showed that the structure of the phase diagram for one-transit walks is essentially unchanged when an additional fugacity associated with the shape of the excursions is introduced. In turn, this provides a physical explanation as to why parallelizing the dynamics of the ASEP does not unduly change its phase behaviour. This phenomenon can also be understood in terms of an extremal current principle for driven diffusive processes [34, 36]. This is suggestive that the equilibrium walk picture explored in the present work is applicable to a wider range of processes than those studied so far. Conversely, other non-equilibrium systems are known to be equivalent to equilibrium models (such as the 'raise and peel' interface model [37]) so one might expect Lee-Yang theory to apply to these also. Meanwhile, we note that the path equivalences have also been utilized to calculate density fluctuations in the ASEP through a suitable interpretation of the corresponding matrix product expressions [38].

In this work, we focused on equilibrium models that are thermodynamically equivalent to the ASEP with parallel-update dynamics. At the start of section 4 we defined this equivalence to exist when the extensive parts of the free energies (defined for the nonequilibrium case as the logarithm of the normalization) coincide for the two models. In practice, this meant that the equilibrium surface models that we described had partition functions that differed from the normalization of the ASEP. This is reflected in, e.g., non-trivial numerator factors in the grand-canonical normalizations (34), (38) and (43). These factors did not concern us here, however, since we were interested only in the thermodynamic phase behaviour of the models: if one wishes to consider *finite-sized* systems, one should take care to include them. Nevertheless, it turns out that even for finite-sized systems, the loci of zeros of the normalization obtained from an 'artificial' grand-canonical generating function constructed from the denominator alone are similar to those obtained using the full expressions.

Thus far, our analyses (and related calculations in [11, 38]) have relied on the prior existence of solutions for the non-equilibrium steady states under consideration. This is, of course, an unsatisfactory state of affairs, and ideally we would like to be able to establish the path equivalences *directly* from the definition of the microscopic

process. We suggest, admittedly speculatively, that the extremely compact forms of the grand-canonical normalizations for the ASEP imply that such an enterprise may be possible (though no small challenge). In particular, such a study might yield a new way to determine non-equilibrium steady-state distributions. As a first step towards this goal, it would be of interest to investigate other non-equilibrium states for which thermodynamically equivalent equilibrium models have not yet been derived. Chief among these is the partially asymmetric exclusion process (PASEP) [39, 40] in which particles may hop to the left as well as to the right across the lattice. When the left and right hop rates are equal, there is an additional transition to a phase in which there is a zero current in the thermodynamic limit. If one could understand this transition from an equilibrium statistical mechanical point of view, it would give further weight to the growing evidence that phase transitions in equilibrium and non-equilibrium steady states are two sides of the same coin.

# Acknowledgments

WJ and DAJ were partially supported by EC network grant HPRN-CT-1999-00161. RAB was supported by an EPSRC Fellowship under grant GR/R44768. We thank Martin Evans and Gunter Schütz for helpful comments.

# References

- [1] Arndt P F, 2000 Phys. Rev. Lett. 84 814
- [2] Blythe R A and Evans M R, 2002 Phys. Rev. Lett. 89 080601
- [3] Dammer S M, Dahmen S R and Hinrichsen H, 2002 J. Phys. A: Math. Gen. 35 4527
- [4] Jafarpour F H, 2003 J. Phys. A: Math. Gen. 36 7497
- [5] Jafarpour F H, 2003 J. Stat. Phys. 113 269
- [6] Bena I, Coppex F, Droz M and Lipowski A, 2003 Phys. Rev. Lett. 91 160602
- [7] Blythe R A and Evans M R, 2003 Braz. J. Phys. 33 464
- [8] Yang C N and Lee T D, 1952 Phys. Rev. 87 404
- [9] Lee T D and Yang C N, 1952 Phys. Rev. 87 410
- [10] Blythe R A, Nonequilibrium phase transitions and dynamical scaling regimes, 2001 PhD Thesis University of Edinburgh
- [11] Brak R, de Gier J and Rittenberg V, 2004 J. Phys. A: Math. Gen. 37 4303
- [12] Harary F, 1969 Graph Theory (Reading, MA: Addison-Wesley)
- [13] Blythe R A and Evans M R, 2002 Physica A **313** 110
- [14] Derrida B, Evans M R, Hakim V and Pasquier V, 1993 J. Phys. A: Math. Gen. 26 1493
- [15] Schütz G and Domany E, 1993 J. Stat. Phys. 72 277
- [16] Tilstra L G and Ernst M H, 1998 J. Phys. A: Math. Gen. 31 5033
- [17] Evans M R, Rajewsky N and Speer E R, 1999 J. Stat. Phys. 95 45
- [18] de Gier J and Nienhuis B, 1999 Phys. Rev. E 59 4899
- [19] MacDonald C T, Gibbs J H and Pipkin A C, 1968 Biopolymers 6 1
- [20] Nagel K and Schreckenberg M, 1992 J. Physique I 2 2221
- [21] Krebs K and Sandow S, 1997 J. Phys. A: Math. Gen. 30 3165
- [22] Blythe R A, Janke W, Johnston D A and Kenna R, 2004 J. Stat. Mech.: Theor. Exp. P06001
- [23] Depken M, Models of non-equilibrium systems, 2003 DPhil Thesis University of Oxford
- [24] Heilmann O J, 2004 J. Stat. Phys. 116 855
- [25] Fisher M E, 1965 Lectures in Theoretical Physics vol 7C (Boulder: University of Colorado Press)
- [26] Hinrichsen H, 2000 Adv. Phys. 49 815
- [27] Brak R and Essam J, 2004 J. Phys. A: Math. Gen. 37 4183
- [28] Janse van Rensburg E J, 2000 The Statistical Mechanics of Interacting Walks, Polygons, Animals and Vesicles (Oxford: Oxford University Press)
- [29] Brak R, Oppenheim A C and Owczarek A L, 2002 Int. J. Mod. Phys. B 16 1269
- J. Stat. Mech.: Theor. Exp. (2004) P10007 (stacks.iop.org/JSTAT/2004/P10007)

- [30] Narayana T V, 1959 Sankhya **21** 91
- [31] Deutsch E, 1999 Discrete Math. 204 167
- [32] Rajewsky N, Santen L, Schadschneider A and Schreckenberg M, 1998 J. Stat. Phys. 92 151
- [33] Kolomeisky A B, Schütz G M, Kolomeisky E B and Straley J P, 1998 J. Phys. A: Math. Gen. 31 6911
- [34] Popkov V and Schütz G M, 1999 Europhys. Lett. 48 257
- [35] Wilf H S, 1994 Generating Functionology (San Diego, CA: Academic)
- [36] Krug J, 1991 Phys. Rev. Lett. 67 1882
- [37] de Gier J and Nienhuis B, 2004 J. Stat. Phys. 114 1
- [38] Derrida B, Enaud C and Lebowitz J L, 2004 J. Stat. Phys. 115 365
- [39] Sasamoto T, 1999 J. Phys. A: Math. Gen. 32 7109
- [40] Blythe R A, Evans M R, Colaiori F and Essler F H L, 2000 J. Phys. A: Math. Gen. 33 2313